## **Shop Pulse GPS**

Asen Ivanov



#### Asen Ivanov

- With BPT since 2011
- Software Developer
- Design and develop ERP Solutions
- aivanov@bptechnologies.com
- (847) 784 8270 ext. 1007





## Objectives

- Product introduction
- Identify the capabilities
- Review the components
- Summary







## **Introducing SHOP PULSE GPS**

- Brand new web based tool
- Specifically designed for MAX 2018
- Direct read of the MAX database
- Graphically represents the data
- Utilizes auto refresh mechanism
- Provides drag & drop rescheduling
- Compares demand vs capacity based on a UDF range
- Identify current and potential issues
- And more.....





#### **GPS Component Circle**



- Developed to simplify tasks, increase accuracy & minimize error
- Used to summarize wide range of data & identify potential issues
- Provide important feedback and real-time work center activity
- Extend MAX capabilities

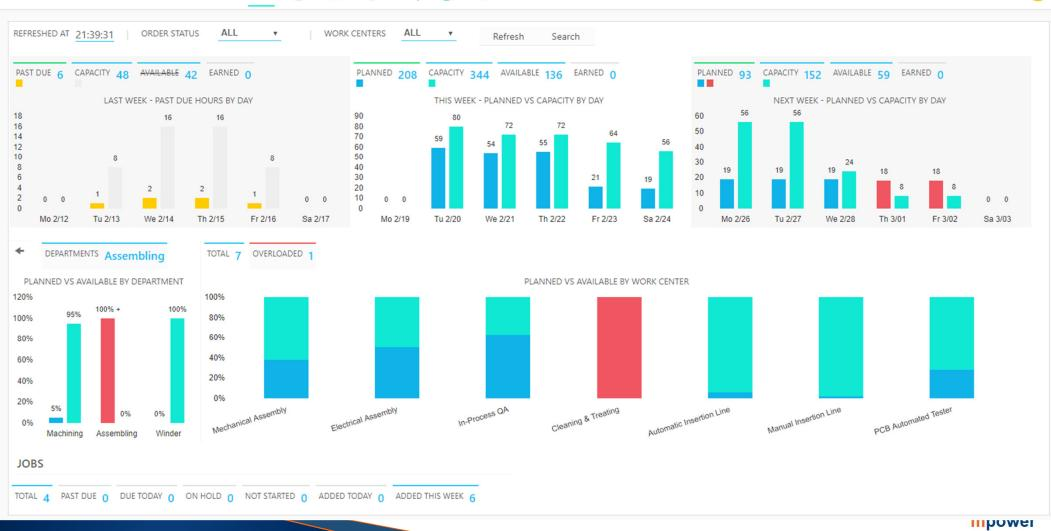


#### Dashboard

- Displays a weekly summary of demand vs capacity
- Auto refreshes
- User defined grouping of the data
- Summary filtering
- Allows drilldowns from the work center down to the operation
- Displays work centers and jobs in different categories by reporting count of items in each category







#### 📮 💿 🏢 🕒 🍳 🤌 🗳

Shop Pulse GPS 18.2.20.1

MANAGER

## Calendar

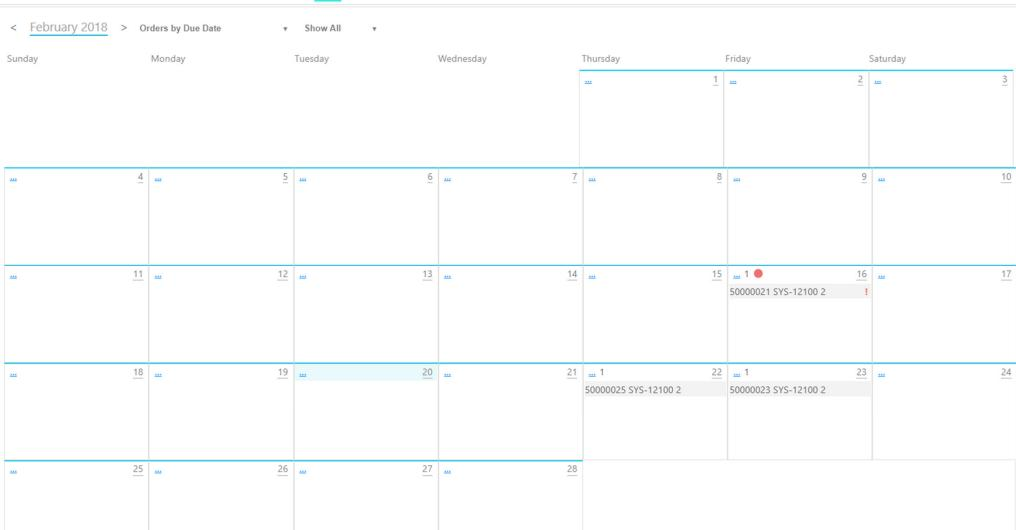
- Based on the Shop Calendar in MAX
- Displays jobs and operations
- Provides validation applied to the displayed items
- Allows drag & drop rescheduling of jobs
- Provides the option for a drilldown





#### Shop Pulse GPS 18.2.20.1





MANAGER

#### **Hours Summary**

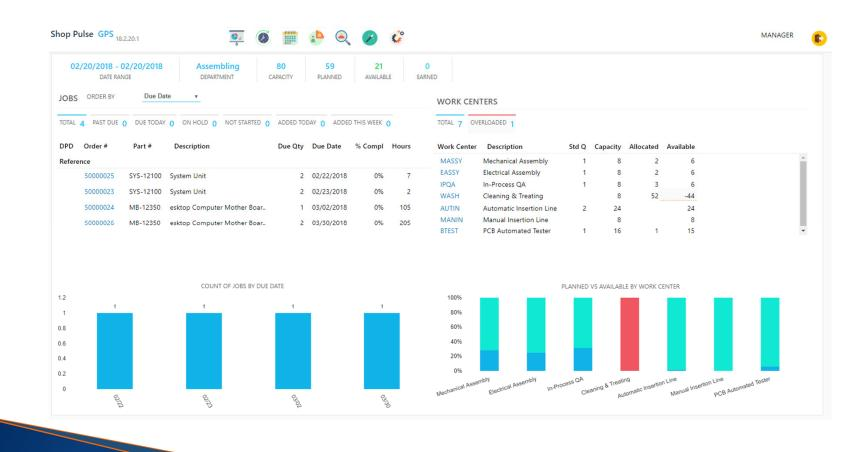
- Summarizes allocated hours and capacity
- Visually displays the results and pinpoints problems
- Provides data result filtering
- Provides a drilldowns





| hop Pu         | lse GPS 18.2 | 2.20.1     |            |        | Ø 🏢          | ۵    | 🧭 🗳          |       |              |       |            | MA           | NAGER | Ę |
|----------------|--------------|------------|------------|--------|--------------|------|--------------|-------|--------------|-------|------------|--------------|-------|---|
| FROM D         | ATE 02/01/2  | 018 TO DAT | E 02/2     | 8/2018 | DEPARTMENT A | LL v | ORDER STATUS | ALL v | WORK CENTERS | ALL v | DAY VALUES | PERCENTAGE V | Ċ     |   |
|                | Department   |            |            | Winder |              |      |              |       |              |       |            |              |       |   |
|                | Total Hrs    | 7          | 57         | 0      |              |      |              |       |              |       |            |              |       |   |
| 02/01          |              |            |            |        |              |      |              |       |              |       |            |              |       |   |
| 02/02          |              |            |            |        |              |      |              |       |              |       |            |              |       |   |
| 02/05          |              |            |            |        |              |      |              |       |              |       |            |              |       |   |
| 02/06<br>02/07 |              |            |            |        |              |      |              |       |              |       |            |              |       |   |
| 02/07          |              |            |            |        |              |      |              |       |              |       |            |              |       |   |
| 02/09          |              |            |            |        |              |      |              |       |              |       |            |              |       |   |
| 02/12          |              |            |            |        |              |      |              |       |              |       |            |              |       |   |
| 02/13          | 1            | 9%         |            |        |              |      |              |       |              |       |            |              |       |   |
| 02/14          | 2            | 11%        |            |        |              |      |              |       |              |       |            |              |       |   |
| 02/15          | 2            | 13%        | 16%        |        |              |      |              |       |              |       |            |              |       |   |
| 02/16          | 1            |            | 16%        |        |              |      |              |       |              |       |            |              |       |   |
| 02/19          |              |            |            |        |              |      |              |       |              |       |            |              |       |   |
| 02/20          |              | 11%        | 100% +     | 0%     |              |      |              |       |              |       |            |              |       |   |
|                | 60           | 14%        | 100% +     | 0%     |              |      |              |       |              |       |            |              |       |   |
|                | 61           | 12%        | 100% +     | 0%     |              |      |              |       |              |       |            |              |       |   |
|                | 27           | 10%        | 71%        | 0%     |              |      |              |       |              |       |            |              |       |   |
|                | 25           | 10%        | 67%        | 0%     |              |      |              |       |              |       |            |              |       |   |
|                | 25<br>25     | 9%<br>22%  | 67%<br>66% | 0%     |              |      |              |       |              |       |            |              |       |   |
| 02/20          | 23           | 2270       | 00%        |        |              |      |              |       |              |       |            |              |       |   |
|                |              |            |            |        |              |      |              |       |              |       |            |              |       |   |

mpower





## **Live Work Center Activity**

- Displays work center activity
- Provides customizable work center selection
- Auto refreshes
- Perfect for a big screen monitor on the production floor





| 10p Pulse ( | GPS 18.2.20.1                          |                 |                             | <u>•</u>                |                           | Q       | 🤌 🗳 |                     |              |                    |                |                   | MAN       | AGER |
|-------------|--|-----------------|-----------------------------|-------------------------|---------------------------|---------|-----|---------------------|--------------|--------------------|----------------|-------------------|-----------|------|
|             | <b>tion - Gener</b><br>RK CENTER 21801 | al              | <b>1</b><br>std q<br>IN Q   | 15.50<br>DAILY CAPACITY | 0<br>ALLOCATED HO         | URS     | >   |                     | (            | COMING UP          |                |                   |           |      |
| Order #     | Part #                                 | Due Qty         | Seq Operatio                | on Compl Qty            | Rem Qty                   | Rem Hrs |     | Order #             | Part # Due ( | Qty Seq Operation  |                | Compl Qt          | y Rem Qty |      |
|             |  |                 |                             |                         |                           |         |     |                     |              |                    |                |                   |           |      |
| 50465610    | MOT0045                                | 12 (            | 0425 INSPECTI               | ION                     | 5 7                       | 2.5     | ÷   | 50465610            | MOT0045      | 12 0450 BOND BUTTO | ONS, TAPE, CUP | RE                | 0 12      | -    |
| COF         | MOT0045                                | 12 (            | 0425 INSPECTI<br>2<br>STD Q | 8<br>DAILY CAPACITY     | 5 7<br>0<br>ALLOCATED HOU |         | •   | 50465610            | MOT0045      | 12 0450 BOND BUTTO | DNS, TAPE, CUF | RE                | 0 12      | Ŧ    |
| COF         | FIN OVENS                              | 12 (            | 2                           | 8                       | 0                         |         | >   | 50465610            | MOT0045      | 12 0450 BOND BUTTO | DNS, TAPE, CUF | RE                | 0 12      | Ţ    |
| COF         | FIN OVENS                              | 12 (<br>Due Qty | 2<br>STD Q<br>IN Q          | 8<br>DAILY CAPACITY     | 0                         | JRS     |     | 50465610<br>Order # | MOT0045      | COMING UP          |                | RE<br>Compl Qty I |           | Ŧ    |





#### Summary

- Visualizes data in a customized manner
- Auto refreshes for accurate feedback
- Validates and identifies issues
- Drag & drop interaction and rescheduling
- A must have tool!





## **More Opportunities!**

- February 19<sup>th</sup> March 31<sup>st</sup>, 2018
- Software price only.



March 8 30 Tools in 50 Minutes 1:00 March 15 Data Collection 3:00 April 10 Announcing Shop Pulse VPoint—A New Graphical 11:00 Production Monitoring and Scheduling Tool April 19 The Fastest and Easiest Way to Import and 1:00 Maintain your MAX Data GP Features and Functions - You Already Own but Didn't Know About Shop Pulse GP Essential Applications Everyone Should Own Plus A Few To Meet Unique Requirements Process Automation for Materials and Manufacturing Connecting MAX to the World - Automating Sales Order Processing Functions

Software Promotion

#### **Educational Webinars**



### **Sponsoring Complimentary Solutions**

#### Find literature in the mpower Meet Up





Your people. Our priority:





mpower





# Questions?

## Asen Ivanov

aivanov@bptechnologies.com

info@bptechnologies.com



